

COLD CHAIN VISIBILITY AND INTEGRITY

Martin Meckesheimer, Ph.D. Director, Analytics and Innovation













While the world produces enough food to feed 10 billion people, $\frac{1}{3}$ or more is wasted every year







Food waste results in an estimated 4.4 gigatons of greenhouse gas emissions

> If food wastage were a country, it would be the 3rd largest emitting country in the world





13% of food in the world is lost due to a lack of refrigeration

Source: Intelligent, Connected and Sustainable - Defining the Smart Cold Chain, A Primer (2018 © 2023 Carrier. All Rights Reserved A Carrier Company

Main Links of a Cold Chain Example: South America to Europe

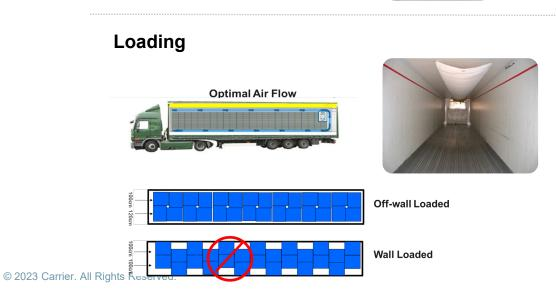







Factors That Affect Transport Quality







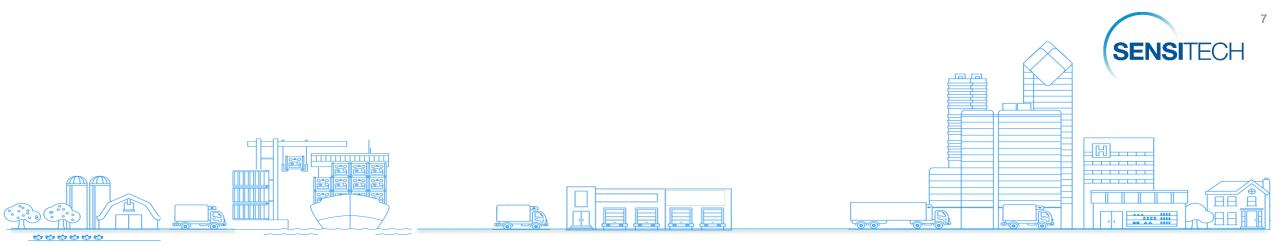
Why Maintain Good Handling Practices During the Cold Chain?



Stored 7 days at 2.5°C and 12 hours at 20°C



Stored 7 days at 5.0°C and 12 hours at 20°C

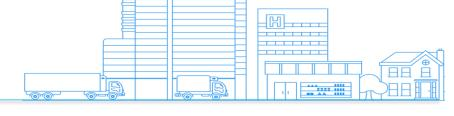




End-to-end visibility and leveraging advanced data analytics for control







Data analytics advancement is essential to providing visibility and control of the cold and supply chains.

Capture

Collecting data and information from end-to-end is the critical first step

React

Incorporating the data into operations to drive business improvements retrospectively with KPIs

Transform

Aggregating data, bringing together related information to create a dimensional view of the supply and cold chain ecosystems and its participants

Act

Speeding the timeliness of data into real-time provides a greater ability to make decisions to divert or reduce issues

Anticipate

Predictive analytics and digital twins provide the ability to anticipate and virtualize what may happen before it happens







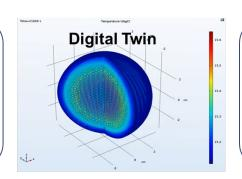
Real-time supply chain and cold chain cargo monitoring is ideal for digital twin models

Digital twins are enabled by leveraging:

- High volume IoT data capture
- Easy delivery of data
- Mathematical and physics models
- Advanced analytics to develop predictive models

INPUTS

- Air temperature
- Relative humidity
- Air flow
- Fruit properties
- Packaging



OUTPUTS

- Temperature anywhere in the fruit
- Weight loss
- Fruit condition
- Remaining postharvest life

Chr. Line a sees.

Refrigerated Marine Container Side View

Estimated temperature throughout container based on model.

Better understanding of thermal behavior allows more effective recommendations for improvement

=

- Reduced product loss
- 2. Higher quality
- 3. Better compliance

SENSITECH

Enhanced cold chain monitoring of produce

Over 26 types of produce have already been modeled.



Nightshade & Others Bitter Gourd Bell Pepper Cucumber Eggplant Tomato



Cruciferous Cabbage Cauliflower



Leafy Greens Coriander



Fruits Apples Bananas Guava Mango Melon Peaches Pears Plantain



Citrus Oranges Lemons



Root Vegetables Potatoes Cassava Carrots

Berries

Grapes

Strawberries

Raspberries

Blueberries



Beans Peas **Green Beans** Okra

Improve visibility of pallet conditions

Understand how the shipment's container impacts key metrics of the product condition.

Quality Managers can get a better understanding of the impact on the products based on environmental conditions captured by a single IoT device.

Digital twins can provide key information to help make decisions about how the product should continue through the supply chain:

- Minimum Remaining Shelf-life to help understand if product should be accepted or rejected
- Assess **Maximum Mass Loss** that shipment conditions have had on the products
- **Core product temperature** predictions through virtual probes
- Identification of hot and cold spots in the cargo to show problematic regions in the trailer and direct targeted samplings



The gain for the Quality Team is visibility into a single fruit without destructive testing – saving time, labor and reducing product loss.

Gain resilient inventory management

Digital twins can help provide better decision-making and resiliency around inventory.



Operations Managers can enhance the information they use to make decisions around managing products and inventory.

- Reducing food loss at operations or downstream by prioritizing products based on remaining shelf-life predictions
- Building resiliency into the business through proactively managing perishable products

Explore improvement virtually

Through digital twin models 'what if' scenarios can be explored to quickly deliver improvements in operations.

Instead of costly real-world projects to drive improvements, digital twin models allow for exploring what changes could improve the key metrics of Remaining Shelf-Life, Mass Loss and Core Product Temperature.

The 'what if' scenarios can include:

- Loading patterns of trailers
- Variations by trailer characteristics
- Adjustment to pre-cooling protocols
- Pre-cooling scenarios

These scenarios allow collaboration with **Supply Chain Partners** to help deliver improvement.



How do bring virtual data into to your operations and benefit from it

Data can be delivered for real-time operations decisions or as analytics for deeper business changes.



Alerts & Notifications

Proactively manage incoming products through alerts and notifications and gain a deeper insight into product conditions as they arrive.



Reports & Analytical Dashboards

Understand trends better to help make better business decisions and save time and money.



Integrations

Deliver the data where and how you need it, incorporating the information into your business operations.



visibility



Speed up decision-making



Deliver agile and resilient operations



Save time and labor



Q&A

